# Stable retrograde orbits around the triple system 2001 SN263

R. A. N. Araujo,<sup>1 $\star$ </sup> O. C. Winter<sup>1,2</sup> and A. F. B. A. Prado<sup>2</sup>

<sup>1</sup>UNESP - Univ Estadual Paulista, Grupo de Dinâmica Orbital e Planetologia, CEP 12516-410, Guaratinguetá, SP, Brazil
<sup>2</sup>INPE - National Institute for Space Research, CEP 12201970, Sao Jose dos Campos, SP, Brazil

Accepted 2015 March 13. Received 2015 March 12; in original form 2015 February 3

#### ABSTRACT

The near-Earth Asteroid 2001 SN263 is a triple system of asteroids and it is the target of the ASTER mission - First Brazilian Deep Space Mission. The announcement of this mission has motivated a study aimed to characterize regions of stability of the system. Araujo et al., characterized the stable regions around the components of the triple system for the planar and prograde cases. Through numerical integrations they found that the stable regions are in two tiny internal zones, one of them placed very close to Alpha and another close to Beta, and in the external region. For a space mission aimed to place the probe in the internal region of the system those results do not seem to be very interesting. Therefore, knowing that the retrograde orbits are expected to be more stable, here we present a complementary study. We now considered particles orbiting the components of the system, in the internal and external regions, with relative inclinations between  $90^{\circ} < I \le 180^{\circ}$ , i.e. particles with retrograde orbits. Our goal is to characterize the stable regions of the system for retrograde orbits, and then detach a preferred region to place the space probe. For a space mission, the most interesting regions would be those that are unstable for the prograde cases, but stable for the retrograde cases. Such configuration provide a stable region to place the mission probe with a relative retrograde orbit, and, at the same time, guarantees a region free of debris since they are expected to have prograde orbits. We found that in fact the internal and external stable regions significantly increase when compared to the prograde case. For particles with e = 0 and  $I = 180^{\circ}$ , we found that nearly the whole region around Alpha and Beta remain stable. We then identified three internal regions and one external region that are very interesting to place the space probe. We present the stable regions found for the retrograde case and a discussion on those preferred regions. We also discuss the effects of resonances of the particles with Beta and Gamma, and the role of the Kozai mechanism in this scenario. These results help us understand and characterize the stability of the triple system 2001 SN263 when retrograde orbits are considered, and provide important parameters to the design of the ASTER mission.

Key words: celestial mechanics - minor planets, asteroids: general.

# **1 INTRODUCTION**

The population of NEAs (near-Earth Asteroids) is composed by asteroids orbiting the Sun with perihelion  $q \le 1.3$  au. They are classified according to their orbital characteristics as: Amor (a > 1 au and  $1.017 \le q \le 1.3$  au), Apollo (a > 1 au and  $q \le 1.017$  au), Atens (Q > 0.983 au) and IEO – interior to the Earth's orbit (Q < 0.983 au), where a is the semimajor axis and Q is the aphelion distance of the orbit of the asteroid.

The population of NEAs is composed mostly by asteroids coming from the Main-Belt asteroids. According to Morbidelli et al. (2002), the three most important known sources of NEAs are the  $v_6$  secular resonance with Saturn, the 3:1 mean-motion resonance with Jupiter, and the Mars-crossing region.

Once belonging to the NEAs' population the close encounters of those asteroids with the terrestrial planets are quite frequent. Such characteristic makes the NEAs more accessible and so, interesting objects for exploration through space missions.

Example of a successful mission to a NEA is the *Hayabusa* mission, performed by the Japan Aerospace Exploration Agency and that explored the NEA (25413) Itokawa in 2005 September (Yoshikawa 2006). The *Osiris-Rex* is a mission developed by NASA designed to return to the Earth with a sample of the NEA (101955) Bennu. The mission is planned to be launched in 2016, and reach the NEA in 2018 (Hergenrother et al. 2014). Besides those examples,

<sup>\*</sup> E-mail: ran.araujo@gmail.com

Table 1. Physical and orbital data of the three components of the system 2001 SN263.

Body	Mass <sup>(1)</sup>	Radius	Period <sup>(1)</sup>	a <sup>(1)</sup>	e <sup>(1)</sup>	I <sup>(1) (*)</sup>
Alpha	$917.47 \times 10^{10}$ kg	1.3 km <sup>(1)</sup>	2.80 yr	_	_	_
Beta	$24.04\times10^{10} \rm kg$	0.39 km <sup>(2)</sup>	6.23 d	16.63 km	0.015	0.0
Gamma	$9.77 \times 10^{10} \text{ kg}$	0.29 km <sup>(2)</sup>	0.69 d	3.80 km	0.016	$\approx 14^{\circ}$

1 – Fang et al. (2011).

2 – Araujo et al. (2012)

(\*) With respect to the equator of Alpha.

we can also cite the Don Quijote programme (Galvez 2003), the ISHTAR programme (D'arrigo 2003), the projects SIMONE (Wells 2003) and MARCO POLO (Amata 2009), all of them designed to send space probes to a NEA.

The multiple systems in the NEA population are especially interesting for a space mission since they increase the observational possibilities. According to Bottke & Melosh (1996a), approximately 15 per cent of the NEAs are expected to be multiple system. Currently there are known 48 multiple systems in the NEAs population,<sup>1</sup> being 46 binaries, and two triple systems: 2001 SN263 (Nolan et al. 2008) and 1994 CC (Brozovic et al. 2009).

The NEA 2001 SN263 is the target of the ASTER MISSION – First Brazilian Deep Space Mission (Sukhanov et al. 2010). It is a triple system with semimajor axis 1.99 au, eccentricity 0.48 and orbital inclination 6:7. The components of the system have diameters of about 2.6 km (Alpha), 0.8 km (Beta) and 0.6 km (Gamma). With respect to the major body Alpha, Beta has a semimajor axis of 16.633 km – period of about 6.2 d, and Gamma has a semimajor axis of 3.804 km – period of about 0.7 d (Fang et al. 2011). See Table 1 for more details.

The announcement of the ASTER MISSION has motivated a study aimed to characterize regions of stability of this system. Araujo et al. (2012) characterized the stability regions around the components of the triple system for the prograde case. They performed numerical integrations, for a time span of 2 yr, of a system composed by the Sun, the planets Earth, Mars, Jupiter, the three components of the triple system, and thousands of particles randomly distributed within the internal and external regions of the triple system, with relative inclinations between  $0^{\circ} \le I \le 90^{\circ}$ .

For the planar case, it were found stable regions placed very close to Alpha and Beta. When the inclinations of the particles were considered, the effects of the Kozai mechanism became observable turning the whole region around the three bodies unstable for particles with relative inclination  $30^{\circ} < I \le 90^{\circ}$ , excepted for region 1, where some particles survived. It were also characterized meanmotion resonances with Beta and Gamma in the internal region. It was obtained that particles with  $a \approx 1.8$  km, experience the effects of a 3:1 resonance with Gamma, while the particles with  $a \approx 7.8$  km and  $a \approx 7.9$  km, experience the effects of a 3:1 resonance with Beta and of a 1:3 resonance with Gamma, respectively. For the external region of the system (besides Gamma), it was found that the region is predominantly stable, and that the variation of inclination does not affect the stability of the particles.

For a space mission aimed to place the probe in the internal region of the system those results do not seem to be very interesting, since the stable regions found are tiny and also because those are the regions more likely to have debris. Therefore, knowing that stable regions are greater for retrograde orbits (Hamilton & Burns 1991; Hamilton & Krivov 1997), here we present a complementary study, considering now particles orbiting the components of the system in the internal and external regions, with inclinations between  $90^{\circ} < I \le 180^{\circ}$ , i.e. considering the retrograde case.

From the astronomy point of view, the analysis made before (Araujo et al. 2012) for prograde orbits are more relevant because it is believed that the potential dust orbiting the system came from the original disc that formed the bodies, so they orbit in the prograde direction. In this case, retrograde orbits are not very common for natural bodies, and they are valid only for particles that are captured by the system, so in a small number. On the other side, if the main goal is to study the system from the perspective of sending a spacecraft to visit the bodies, the retrograde orbits becomes an interesting option. The spacecraft can easily be placed in prograde or retrograde orbits, with about the same expenditure of fuel. Therefore, it is important to study the stability of retrograde orbits. The regions of stable retrograde orbits can be useful to place a spacecraft in orbits that does not need major station-keeping maneuvers in order to observe the three bodies of the system.

Since the mission is planned to stay around 1 yr in operation, a study of the stability of retrograde orbits are made for 2 yr, that is a time that allows the designed mission with some extra time, in case the equipments last longer than planned. The idea is to find regions of stable retrograde orbits in locations where the prograde orbits are not stable. Those orbits allow the spacecraft to be in stable orbits in regions unlikely to have particles that may damage the spacecraft. Those regions are identified and shown in detail in this paper. We present the regions of stability found for the retrograde case, and compare them with the regions found for the prograde case. Our goal is to complement the results presented by Araujo et al. (2012), given a complete scenario on the dynamic of particles in the neighbourhood of the system, and thus, provide important parameters that may guide the design of the ASTER mission.

Only the gravitational perturbations were considered in this paper and in the previous one. The solar radiation pressure is a relevant mechanism to be considered in a more complete analysis since it is known that depending on the area-to-mass ratio it may result in significant eccentricity increase, and so, affect the stability. The analysis of how relevant this mechanism is for the specific problem of a space mission aimed to explore this triple system is the subject of a future work. Such analysis must be guided by the results presented here and by Araujo et al. (2012).

The structure of this paper is as follows. In Section 2, we present the problem of the stability around the triple system 2001 SN263 for the inclined retrograde case. We present the initial considerations (Section 2.1), the adopted method (Section 2.2) and the results obtained for all the regions (Sections 2.3 to 2.6). In Section 3, we compare the results presented here with those presented by Araujo

<sup>&</sup>lt;sup>1</sup> Available at http://echo.jpl.nasa.gov/lance/binary.neas.html. This number is constantly updated (JPL/NASA 2014).

et al. (2012). Based on this comparison, we also discuss the regions within the triple system that are more interesting to place a space probe. In Section 4, we present the conclusions of the work.

# 2 INCLINED RETROGRADE CASE

In order to achieve our goal, we first seek to characterize the stable and unstable regions in the region around the components of the triple system 2001 SN263, for the retrograde case. We based the development of this work on the initial conditions and on the method adopted by Araujo et al. (2012), as follows.

## 2.1 Initial conditions

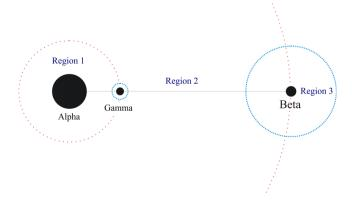
We considered a system composed by the Sun, the planets Earth, Mars and Jupiter, the three components of the system 2001 SN263, and by thousands of particles randomly distributed around Alpha, Beta and Gamma (internal region), and around the whole system (external region).

The internal region was divided into four regions, defined by the approximated Hill's radius of each body (see Fig. 1). The regions 1 and 2 are the regions where Alpha is gravitationally dominant. The region 3 is the region which Beta dominates. The limit of this region was calculated for the problem involving Alpha and Beta, resulting in a Hill's radius of 3.4 km. The region 4 is the region which Gamma theoretically dominates. The limit of this region was calculated for the problem involving Alpha and Gamma, resulting in a Hill's radius of 0.6 km. The region 1 is limited by the orbit of Gamma, and the region 2 is limited by the orbit of Beta. The limits of the external region are better explained in Section 2.6.

We randomly distributed particles within the regions 1, 2, 3 and in the external region. The region 4 was not considered since it is too small, and would become even smaller if the perturbations from Beta were considered.

All the particles started with an eccentricity going from e = 0.0until e = 0.5, and with a random angular distribution:  $0^{\circ} \le f \le 360^{\circ}$ ,  $0^{\circ} \le \omega \le 360^{\circ}$  and  $0^{\circ} \le \Omega \le 360^{\circ}$ , where *f* is the true anomaly,  $\omega$  is the argument of the pericentre and  $\Omega$  is the longitude of the ascending node. The radial distribution of those particles depends on the region being considered.

Regarding the inclination of the particles, we now considered the inclined retrograde case, meaning that all particles were distributed



**Figure 1.** Representation of the components of triple system 2001 SN263 and their regions of influence. The blue circles represent Hill's radii of Beta and Gamma. The red dotted circles represent the collision-lines with Gamma and Beta, and by definition, the limits of the internal regions 1 and 2. Reproduced from Araujo et al. (2012).

in the internal and external regions with an inclination with respect to the equator of Alpha given in the range  $105^{\circ} \le I \le 180^{\circ}$ , taken every  $15^{\circ}$ .

We considered the oblateness of Alpha, with  $J_2 = 0.013$  (Fang et al. 2011). The obliquity of Alpha was also considered and was determined through the pole solution, presented by Fang et al. (2011)

Beta and Gamma were assumed to be spherical bodies with radius given in Table 1. A non-sphericity of Gamma would not affect our results since we did not consider particles around this body. A nonsphericity of Beta may change the results for region 3, especially for those particles closer to this body. Such exception must be taken into account in further studies or in practical applications.

#### 2.2 Method

The method consisted in numerically integrating the equations of motion of the gravitational problem of *N*-bodies. The numerical integrations were performed with the Gauss–Radau numerical integrator (Everhart 1985), for a time span of 2 yr. This interval corresponds to about 100 orbital periods of Beta, and about 1000 orbital periods of Gamma. The time step of the numerical integrations was of 0.04 d, for the internal and the external regions.

The physical data for Alpha, and the orbital elements of Beta and Gamma are given by Fang et al. (2011), for the epoch MJD 54509 in the equatorial frame of J2000 (see Table 1). The orbital elements of Alpha, Earth, Mars and Jupiter were obtained through the JPL's Horizons system for the same epoch, also for the equatorial frame. The planet Saturn was not considered. Due to the short time span of the numerical integration its gravitational perturbation, including the effects of the  $v_6$  secular resonance, is negligible.

Throughout the numerical integrations, the particles could collide with Alpha, Beta and Gamma, or be ejected from the system. The collisions were defined by the physical radius of the three components. The distance of ejection d was defined for each region. For regions 1 and 2 it is defined by the collision-lines with Gamma and Beta, being d > 3.804 km for region 1 and d > 16.633 km for region 2. The ejection limit for particles in region 3 is given by the approximated Hill's radius of Beta, being d > 3.4 km. Fig. 1 shows those limits. The ejection distance for the external region is presented in Section 2.6.

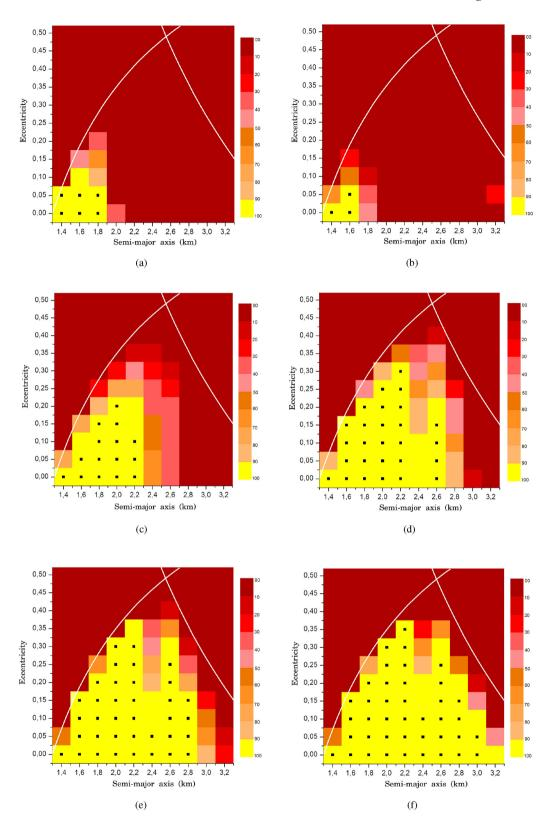
The stability and instability are defined by the number of particles that survive throughout the numerical integration. Initial conditions that result in any loss of particles, by collision or ejection, define a stable region. Otherwise, we define the unstable regions.

Following, we discuss special features of the method described above, and we present the results obtained for the internal region (regions 1, 2 and 3) and for the external region.

#### 2.3 Region 1

In region 1, we considered particles orbiting Alpha with semimajor axis  $1.4 \le a \le 3.2$  km, taken every 0.2 km, and with eccentricity  $0.0 \le e \le 0.5$ , taken every 0.05. For each combination of *a* and *e*, we considered 100 particles with random values of *f*,  $\omega$  and  $\Omega$ and with inclination going from 105° to 180°, taken every 15°. This combination of initial conditions resulted in a total of 11 000 particles distributed within this region, for each inclination value. The orbits were numerically integrated according to the method presented in Section 2.2.

Fig. 2 show the stable and unstable regions found in region 1 for the retrograde case. They are composed by a grid of semimajor axis



**Figure 2.** Diagram of stability of region 1 (around Alpha), for a time span of 2 yr. (a)  $I = 105^{\circ}$ , (b)  $I = 120^{\circ}$ , (c)  $I = 135^{\circ}$ , (d)  $I = 150^{\circ}$ , (e)  $I = 165^{\circ}$ , (f)  $I = 180^{\circ}$ . The yellow boxes marked with the small black point indicate the cases of 100 per cent of survival. The white lines indicate the limits of the region. On the left is the collision-line with Alpha. On the right is the collision-line with Gamma, denoting the ejection distance d.

versus eccentricity, with each combination of a and e represented by small squares. Each of those boxes hold the information of 100 particles that share the same initial values of a and e. The colours of the diagram indicate the percentage of survivors, going from 90 to 100 per cent of surviving particles (yellow) to less than 10 per cent of surviving particles (dark red). The small black points indicate that 100 per cent of the particles survived (stability). The limits of the region are represented by the white lines. They indicate the combination of a and e such that the pericentre of the orbits of the particles are inside the body Alpha, meaning collision (on the left), or such that the apocentre of the orbit is beyond the ejection distance (on the right).

In region 1, the stable region substantially increases for inclination values  $I \ge 135^{\circ}$ . This effect is related to the Kozai mechanism (Kozai 1962). For the retrograde case *the critical angle of Kozai* is  $I \approx 141^{\circ}$ . Particles with inclination values lower or near this critical angle suffer the action of this mechanism, which is known to generate oscillations of the eccentricity and of the mutual inclinations, leading to the noted instability.

The effects of the Kozai resonance is entirely noted comparing the results presented in Fig. 2 with the results presented by Araujo et al. (2012) for region 1. There is a symmetry for the prograde and retrograde cases, where particles with inclination values near the interval of the Kozai cycles (39,  $2^{\circ} \le I \le 141^{\circ}$ ) presented the predicted instability. Out of this interval we have larger regions of stability. However, we see that for the retrograde cases, the stable conditions are much more prominent, as expected. The instability appears only for the particles with initial conditions really close to the limits of the regions.

It can also be noted in these diagrams the occurrence of a gap in the stable regions for particles with a = 2.4 km. Such characteristic suggests the action of a resonance. This was investigated and is presented as follows.

#### 2.3.1 Resonance in region 1 – retrograde case

We search for a commensurability of mean motion between particles with semimajor axis near a = 2.4 km, with Beta or Gamma. The mean motion was calculated through (Murray & Dermott 1999):

$$n = \frac{Gm_{\rm p}}{a^3} \left[ 1 + \frac{3}{2} J_2 \left( \frac{R_{\rm p}}{a} \right)^2 \right],\tag{1}$$

where G is the gravitational constant,  $m_p$  is the mass of the primary,  $R_p$  is the radius of the primary, and  $J_2$  is the gravitational harmonic of the primary related with the oblateness of this body.

We found that particles with a = 2.398 km have a 2:1 commensurability of mean motion with Gamma. We then search the resonant angle for retrograde orbits (see Morais & Giuppone 2012 and Morais & Namouni 2013).

We found that the resonant angle  $\varphi = 2\lambda - \lambda' - 3\varpi'$  presents an intermittent behaviour (circulating and librating), as can be seen in Figs 3(a) and (b). In this equation,  $\lambda'$  and  $\varpi'$  is the mean longitude and the longitude of pericentre of the particle, while  $\lambda$  is the mean longitude of Gamma.

Therefore, particles with semimajor axis near a = 2.4 km suffer the effects of a 2:1 resonance with Gamma. As a consequence, the particles on this region are perturbed in such way that the semimajor axis remains almost constant while the eccentricity increases (Figs 3c and d), and then, the particles cross the collision-line of this region, giving rise to the noticed instability.

#### 2.4 Region 2

In region 2, the particles orbit Alpha with  $4.5 \le a \le 13.5$  km, taken every 0.2 km, and with  $0.0 \le e \le 0.5$ , taken every 0.05. For each combination of *a* and *e*, we considered 100 particles with random values of *f*,  $\omega$  and  $\Omega$  and with inclination going from  $105^{\circ}$  to  $180^{\circ}$ , taken every  $15^{\circ}$ . This combination of initial conditions resulted in a total of 50 600 particles distributed within this region, for each inclination value. The orbits of these particles were integrated following the method presented in Section 2.2.

The stable and unstable regions found for those conditions are presented in Fig. 4. As presented in Section 2.3, we adopted again a grid of semimajor axis versus eccentricity and the colour code is also the same. The limits of the region are represented by the white lines. They indicate the combination of *a* and *e* such that the particles cross the collision line with Gamma, i.e. the pericentre of the orbits are smaller than 3.804 km (on the left), or such that the apocentre of the orbit is beyond the ejection distance d = 16.633 km (on the right).

We see that for the cases with  $I \ge 135^{\circ}$  the region 2 presents significant stable regions. The particles with  $I > 135^{\circ}$  have already crossed *the critical angle of Kozai* or are near to the limit  $I \approx 141^{\circ}$ . Thus, the effects of such perturbation are no longer applicable, given rise to the noted stability. From Araujo et al. (2012), we see that, in fact, particles with 39,  $2^{\circ} \le I \le 141^{\circ}$  are under the Kozai mechanism action.

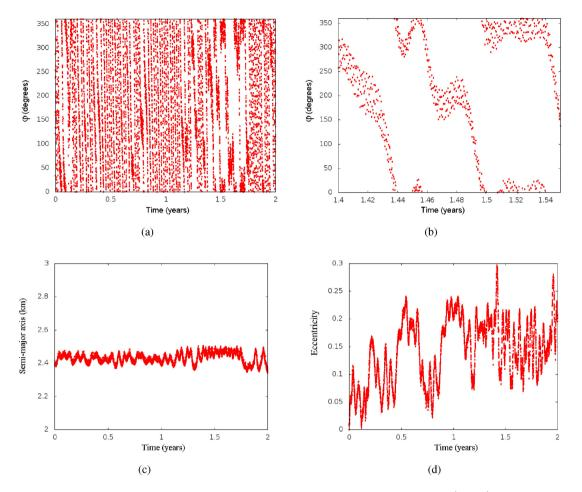
In contrast to the results presented by Araujo et al. (2012), showing that the region 2 is predominantly unstable for the planar and prograde cases, here, for the retrograde case, we found that this region is predominantly stable. For initial conditions out of the Kozai mechanism action, almost the entire region is stable. In fact, the instability appears only for the particles with initial conditions really close to the limits of the region (escape from the region or collisions due to crossing orbits with Gamma or Beta).

In this region, we identified the action of mean-motion resonances of particles with Beta and Gamma. Table 2 brings the details of those resonances. They were found following the procedure described in Section 2.3.1. For all of them the resonant angles librate, as exemplified in Fig. 5 for the resonance 3:1 with Beta. The effects of those resonances on the particles placed in region 2 are noted through small gaps within the stable cases, which is more evident for higher values of eccentricities.

## 2.5 Region 3

In region 3, the particles orbit Beta with  $0.8 \le a \le 3.4$  km, taken every 0.2 km, and with  $0.0 \le e \le 0.5$ , taken every 0.05. As previously done for the other regions, we considered 100 particles with random values of f,  $\omega$  and  $\Omega$  and with inclination going from  $105^{\circ}$  to  $180^{\circ}$ , taken every  $15^{\circ}$ , for each combination of a and e. This combination of initial conditions resulted in a total of 15 400 particles distributed within this region, for each inclination value. The orbits of these particles were also integrated following the method presented in Section 2.2.

The stable and unstable regions found for those conditions are presented in Fig. 6. We adopted the same grid of semimajor axis versus eccentricity and colour code for the diagrams. The limits of the region are represented by the white lines. They indicate the combination of *a* and *e* such that the pericentre of the orbits of the particles are inside the body Beta meaning collision (on the left), or such that the apocentre of the orbit is beyond the ejection distance d = 3.4 km for region 3 (on the right).



**Figure 3.** Particle in region 1 with a = 2.4 km, e = 0.0 and  $I = 150^{\circ}$ . (a) Evolution of the resonant angle  $\varphi = 2\lambda - \lambda' - 3\varpi'$  for t = 2 yr. (b) Zoom of figure (a) showing some of the libration regions. Time going from 1.4 to 1.55 yr ( $\approx$ 79 orbital periods of Gamma). (c) Evolution of semimajor axis. (d) Evolution of eccentricity.

Similar to the results for regions 1 and 2, we note that the stable regions appear only when the relative inclination is about to reach *the critical angle of Kozai*  $I \approx 141^{\circ}$ .

The effect of the Kozai mechanism is more prominent for the particles in this region. From Fig. 6 and from the diagrams presented by Araujo et al. (2012), for the region 3 and for the prograde case, we see that the stable regions completely vanish for inclination values near the interval 39,  $2^{\circ} \le I \le 141^{\circ}$ .

Similar to the results obtained for regions 1 and 2, we also note a substantial increase of the stable region in region 3, when comparing the retrograde case with the prograde case (Araujo et al. 2012). As found for regions 1 and 2, here we also found that the instability appears only for initial conditions really close to the limits of the region. Thus, for inclination values out of the Kozai mechanism action, we found that retrograde orbits in region 3 are predominantly stable.

#### 2.6 External Region

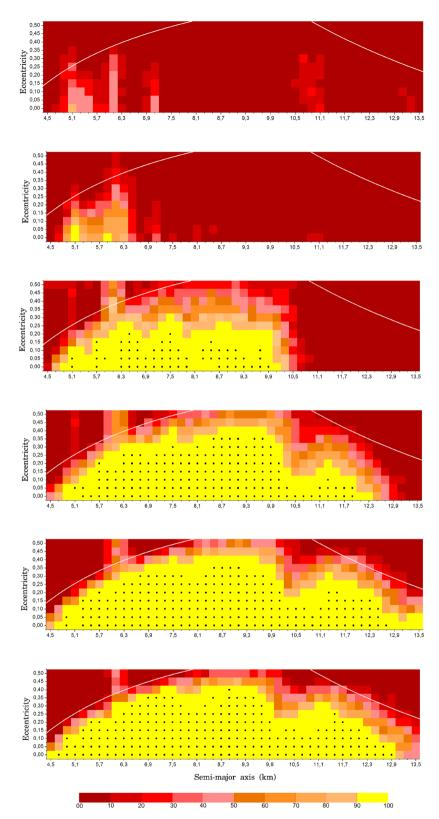
We extend the analysis of the stability of the triple system 2001 SN263 to the external region.

The lower limit of the external region is d = 20 km from Alpha. This distance corresponds approximately to the distance Alpha– Beta added to Hill's radius of Beta. The upper limit was determined taking into account the approximated Hill's radius of the whole system. Considering a body with mass equal to the sum of the mass of Alpha, Beta and Gamma, and the heliocentric orbit of the system, Araujo et al. (2012) calculated that Hill's radius of such body is  $R_{\rm Hill} \approx 180.0$  km at the perihelion of the orbit and  $R_{\rm Hill} \approx 500.0$  km at the aphelion.

According to Domingos, Winter & Yokoyama (2006) the predicted limit of stability for retrograde orbits is of about one Hill's radius. Thus, the upper limit of the external region was chosen to be d = 180.0 km (1  $R_{\text{Hill}}$  at perihelion, when the system is more perturbed). Beyond this distance the particles are considered ejected from the system.

Thus, in the external region we have particles orbiting Alpha with  $20.0 \le a \le 180.0$  km, taken every 1.0 km, and with  $0.0 \le e \le 0.5$ , taken every 0.05. As previously done, for each combination of a and e, we considered 100 particles with random values of f,  $\omega$  and  $\Omega$  and with inclination going from  $105^{\circ}$  to  $180^{\circ}$ , taken every  $15^{\circ}$ . This combination of initial conditions resulted in a total of 177 100 particles distributed within this region, for each inclination value. The orbits of these particles were integrated following the method presented in Section 2.2.

The stable and unstable regions found for the external region are presented in Fig. 7. The limits of the region are represented by the white lines. They indicate the combination of a and e such that the particles cross the collision line with Beta, i.e. the pericentre of the orbits are smaller than 16.633 km (on the left), or such that the



**Figure 4.** Diagram of stability of region 2 (between Alpha and Beta), for a time span of 2 yr for  $I = 105^{\circ}$ ,  $I = 120^{\circ}$ ,  $I = 135^{\circ}$ ,  $I = 150^{\circ}$ ,  $I = 165^{\circ}$  and  $I = 180^{\circ}$ , from top to bottom. The white lines indicate the limits of the region. The yellow boxes marked with the small black point indicate the cases of 100 per cent of survival.

Table 2. Mean-motion resonances in region 2.

Pertuber	Semimajor axis (km)	Order	Resonant angles <sup>a</sup>
Gamma	6036	1:2	$\varphi = 2\lambda' - \lambda - 3\varpi'$
Gamma	7909	1:3	$\varphi = 3\lambda' - \lambda - 4\varpi$
Beta	7997	3:1	$\varphi = 3\lambda - \lambda' - 4\Omega'$
Beta	10 477	2:1	$\varphi = 2\lambda - \lambda' - 3\varpi'$

 $a \lambda'$  and  $\varpi'$  are the mean longitude and the longitude of pericentre of the particle.  $\lambda$  and  $\varpi$  are the mean longitude and the longitude of pericentre of the satellites.

apocentre of the orbit is beyond the ejection distance d = 180 km (on the right). Comparing those diagrams with each other, we note that there is no significant difference in the stable and unstable regions. The instability is observable only in the border of the region. As previously found in Araujo et al. (2012) for the planar and prograde cases, we concluded that the external region of the system is predominantly stable for the retrograde case, and that the stability of the external region of the triple system is not affected by the inclination variation.

# **3 PROGRADE AND RETROGRADE CASES IN A SPACE MISSION SCENARIO**

For a space mission, the most interesting regions would be those that are unstable for the prograde cases, but stable for the retrograde cases. Such configuration provide a stable region to place the mission probe for a period of 2 yr with a relative retrograde orbit. At the same time, if we take into account that possible debris located in the neighbourhood of the components of the system are more likely to have prograde orbits, we may have a region free of debris since they are expected to be quickly removed from the system due to the instability.

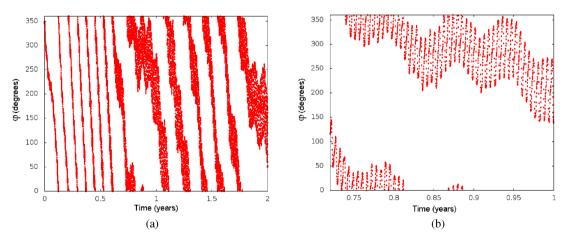
Fig. 8 help us to compare the results for prograde and retrograde cases. They were done considering only the particles in the internal regions of the triple system with e = 0.0, and with  $I = 0^{\circ}$  (Fig. 8a), and with  $I = 180^{\circ}$  (Fig. 8b). These diagrams represent the radial distribution of the particles belonging to the set of initial conditions  $(a \times e)$  that after the numerical integration resulted in 100 per cent of survival (yellow region marked with the small black dots).

For the planar prograde case we may consider the Hill stability, i.e. a stability criterion that consider the restricted three-body problem and that provides a formula to calculate  $\Delta$  – the mutual orbital separation - such that the orbits remain stable (Gladman 1993). Being Alpha the central body, we calculate  $\Delta$  considering the problems: Alpha–Beta-Particle ( $\mu_1 = m_\beta/m_\alpha$ ) and Alpha–Gamma-Particle ( $\mu_1 = m_{\nu}/m_{\alpha}$ ), where the particle have the external orbit and  $\Delta \approx 2.4(\mu_1)^{1/3}$ . For the Alpha-Beta-Particle problem, we found that  $\Delta \approx 11.8$  km, meaning that particles beyond Beta must have stable orbits for mutual distance Beta-particle greater than this value. For the Alpha-Gamma-Particle problem, we found that  $\Delta \approx 2.0$  km. Although this analytical approach does not take into account a third disturbing body and the effects of resonances, we found that the results for the prograde case are in agreement with these predictions, as can be seen in Fig. 8(a). We see a tiny stable zone located beyond Gamma starting at 9.1 km ( $\Delta \approx 5.3$  km), and beyond Beta the stable orbits appear for particles with orbital radius of 35 km  $(\Delta \approx 18.4 \text{ km}).$ 

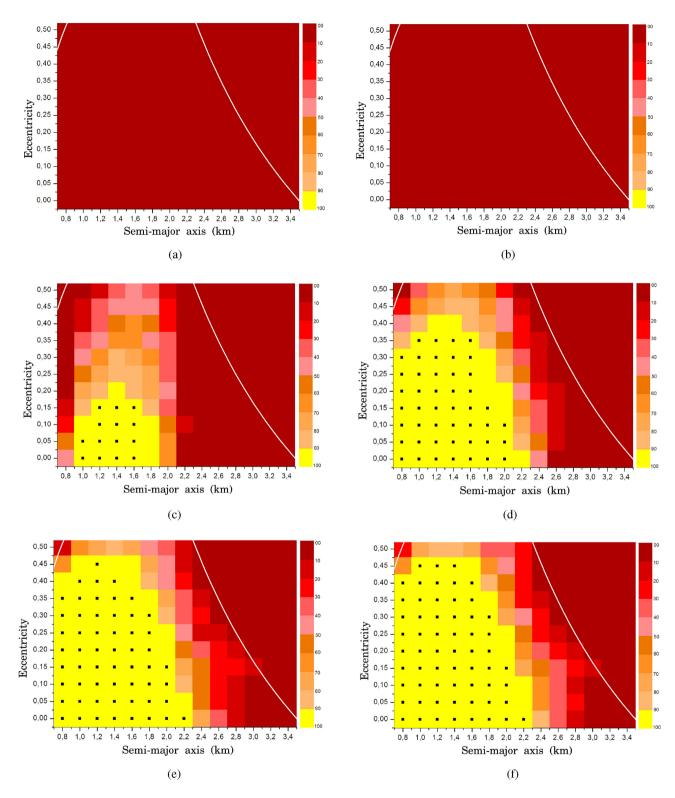
From Fig. 8(b), it became clear that for the retrograde case the whole region around the triple system 2001 SN263 is essentially stable. Differently from the results obtained for the prograde case, it is clear here, for the retrograde cases, that the instability appears only for those particles orbiting Alpha close to the orbits of Gamma and Beta. Although it is also possible to have stable particles around Beta itself.

In Fig. 8(c), we detached the preferred region with the orange colour. We note that in regions 1 and 3 there are tiny zones around Alpha and Beta that meets the requirement of being stable for retrograde orbits and unstable for the prograde ones. Around Alpha, we have a region with radial length of 0.6 km (region 1), and of 1.0 km around Beta (region 3). The region 2 appears as the most interesting region. It was characterized as unstable for prograde orbits, but is stable when the retrograde orbits are considered. Thus, we have a region with radial length of 8.2 km that is stable for the space probe for a period of 2 yr and that must be free of debris.

Therefore, we identify three internal regions that are very interesting to place the space probe, since they are stable for retrograde orbits but unstable for prograde orbits and allow the spacecraft to be in stable orbits close to the components of the system. The first one is around the main body, in region 1. It is very useful to place the spacecraft to observe the main body more closely. The second one is around the second larger body (Beta). It is good to locate

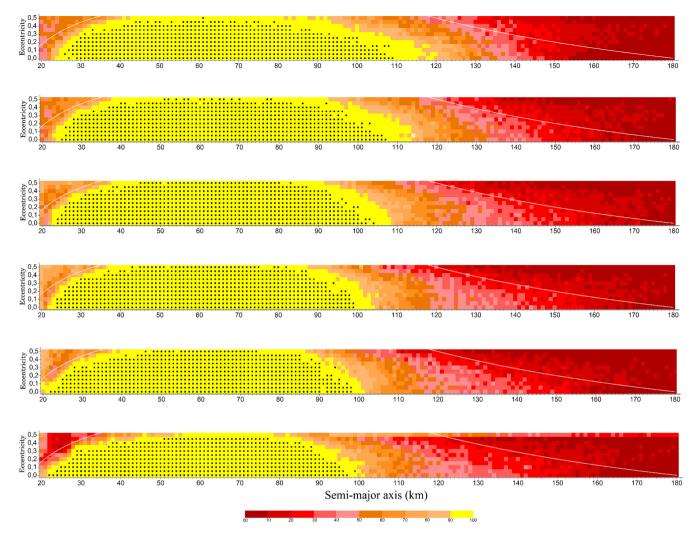


**Figure 5.** Particle in region 2 with a = 7.997 km, e = 0.0 and  $I = 135^{\circ}$ . (a) Evolution of the resonant angle  $\varphi = 3\lambda - \lambda' - 4\Omega'$  for t = 2 yr. (b) Zoom of figure (a) showing some of the libration regions. Time going from 0.72 to 1.0 yr ( $\approx 17$  orbital periods of Beta).



**Figure 6.** Diagram of stability of region 3 (around Beta), for a time span of 2 yr. (a)  $I = 105^{\circ}$ , (b)  $I = 120^{\circ}$ , (c)  $I = 135^{\circ}$ , (d)  $I = 150^{\circ}$ , (e)  $I = 165^{\circ}$ , (f)  $I = 180^{\circ}$ . The white and blue lines indicate the limits of the region. The yellow boxes marked with the small black point indicate the cases of 100 per cent of survival.

the spacecraft if the goal is to better observe this body. The third one is in the regions between the two satellite bodies (region 2). It is a very interesting region to keep the spacecraft to observe the three bodies of the system. An elliptical orbit with periapsis near the lower limit of this region and apoapsis near the upper limit of this region would allow the spacecraft to pass closer to both secondary bodies in a single stable orbit that stays inside a region that is free of concentration of particles.



**Figure 7.** Diagram of stability of the external region (beyond Beta) for a time span of 2 yr for  $I = 105^{\circ}$ ,  $I = 120^{\circ}$ ,  $I = 135^{\circ}$ ,  $I = 150^{\circ}$ ,  $I = 165^{\circ}$  and  $I = 180^{\circ}$ , from top to bottom. The yellow boxes marked with the small black point indicate the cases of 100 per cent of survival.

The external region are essentially stable for both, prograde and retrograde orbits. Nevertheless, we can detach a region of about 7 km, going from a = 27 km to a = 34 km, beyond Beta, that meet the *preferred region* requirement. This would be a very interesting region to place a space probe. There we may have a clean area with stable retrograde orbits around Alpha that allow a close observation of the three components of the system.

# **4** CONCLUSIONS

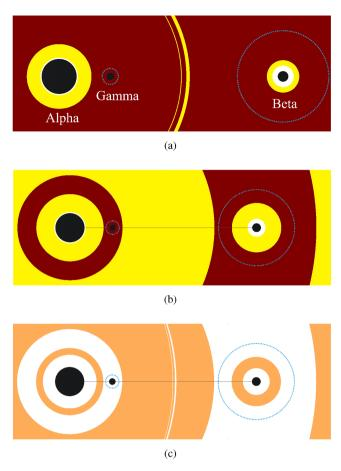
In this paper, we analyse stability regions of the triple system 2001 SN263, for retrograde orbits in the internal and external regions of the system. Based on those results, we detached the preferred regions, i.e. internal and external regions that are interesting to place a space probe aimed to explore this system.

We applied the method adopted by Araujo et al. (2012), but now considering particles with retrograde orbits, i.e. particles with  $90^{\circ} < I \le 180^{\circ}$  relative to the equator of Alpha, within and around the entire system. We analysed the behaviour of such particles to determine the stable regions for the retrograde case, and we compared our results with the planar and prograde cases. Comparing our results with the planar and prograde cases we noted, as expected (Hamilton & Burns 1991; Hamilton & Krivov 1997), a substantial increase of the stable region for both, internal and external regions when the retrograde orbits were considered.

We found that nearly the whole internal region is stable, especially for low eccentricities values. The instability appears only in the border of the regions, or when the inclination of the particles are such that they are under the Kozai mechanism action. The most prominent result was found for region 2. Comparing the simulations for particles with  $I = 0^\circ$  with those with  $I = 180^\circ$ , we see that the region that is essentially unstable for the prograde case, became practically fully stable for the retrograde case.

We found that the external region is also predominantly stable. The instability appears only in the borders of the region. The variation of inclination does not affect the stability of the particles.

Our results showed that the retrograde orbits are an interesting option for the ASTER mission. We detached at least four regions (three internal and one external) that can be very useful to this mission. All of them allow the space probe to closely observe the components of the system in stable retrograde orbits situated in regions expected to be free of debris. Those results provide important



**Figure 8.** Comparison of the stable (yellow) and unstable (red) regions at the internal and external regions of the triple system 2001 SN263 for the circular case. (a) Prograde case, reproduced from Araujo et al. (2012). (b) Retrograde case. (c) The difference between prograde and retrograde cases – preferred regions.

information about the stability around the components of the system and substantially contribute to the design of the ASTER mission.

# ACKNOWLEDGEMENTS

This work was funded by INCT – Estudos do Espaço, CNPq and FAPESP (proc. 2011-08171-3). This support is gratefully acknowledged. We also thank Ernesto Vieira Neto for his contribution with the numerical integrator.

# REFERENCES

- Amata G. B., 2009, Marco Polo Mission Executive Summary. Thales Alenia Space, Spain, p. 15
- Araujo R. A. N., Winter O. C., Prado A. F. B. A., Sukhanov A., 2012, MNRAS, 423, 3058
- Bottke W. F., Melosh H. J., 1996a, Icarus, 124, 372
- Brozovic M. et al., 2009, IAU Circ., 9053, 2
- D'arrigo P., 2003, Technical Report, The ISHTAR Mission Executive Summary for Publication on ESA Web Pages. European Space Agency, Madrid, Spain
- Domingos R. C., Winter O. C., Yokoyama T., 2006, MNRAS, 373, 1227.
- Everhart E., 1985, in Carusi A., Valsecchi G. B., eds, Dynamics of Comets: Their Origin and Evolution. Reidel, Holanda, p. 185
- Fang J. et al., 2011, AJ, 141, 241
- Galvez A. et al., 2003, Technical Report, Near Earth Objects Space Mission Preparation: Don Quijote Mission Executive Summary. European Space Agency, Madrid, Spain
- Gladman B., 1993, Icarus, 106, 247
- Hamilton D. P., Burns J. A., 1991, Icarus, 92, 118
- Hamilton D. P., Krivov A. V., 1997, Icarus, 128, 241
- Hergenrother C. W. et al., 2014, preprint (arXiv:1409.4704v1)
- JPL-NASA, 2014, Binary and ternary near-Earth asteroids detected by radar, available at: http://echo.jpl.nasa.gov/~lance/binary.neas.html
- Kozai Y., 1962, AJ, 67, 591
- Morais M. H. M., Giuppone C. A., 2012, MNRAS, 424, 52
- Morais M. H. M., Namouni F., 2013, Celest. Mech. Dyn. Astron., 117, 405
- Morbidelli A., Bottke W. F., Froeschlé Ch., Jr, Michel P., 2002, in Bottke W. F., Cellino A., Jr, Paolicchi P., Binzel R. P., eds, Asteroids III. Univ. Arizona Press, Tucson, p. 409
- Murray D. C., Dermott S. F., 1999, Solar system Dynamics. Cambridge Univ. Press, Cambridge
- Nolan M. C. et al., 2008, Asteroids, Comets, Meteors no. 8258, Arecibo Radar Imaging of 2001 SN263: A Near-earth Triple Asteroid System. Available at: http://www.lpi.usra.edu/meetings/acm2008/pdf/8258.pdf
- Sukhanov A. A., Velho H. F. C., Macau E. E., Winter O. C., 2010, Cosm. Res., 48, 443
- Wells N., 2003, Technical Report, SIMONE NEO Mission Study Executive Summary. European Space Agency, Hampshire
- Yoshikawa M. et al., 2006, Workshop on Spacecraft Reconnaissance of Asteroid and Comet Interiors no. 3038, Technologies for Future Asteroid Exploration: What We Learned from Hayabusa Mission. Available at: http://www.lpi.usra.edu/meetings/recon2006/pdf/3038.pdf

This paper has been typeset from a TEX/LATEX file prepared by the author.